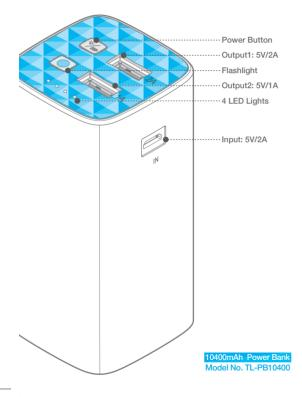
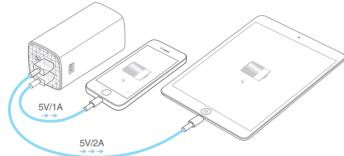


User Guide



How do I use the TL-PB10400 to charge other devices?

Just connect your device as shown below to charge.



The 5V/2A USB port can automatically adjust its voltage to charge your 5V/1A devices.

Press the power button to check the capacity, the LED lights will turn off automatically after 5 seconds.



 1 lights on 1 light blinking

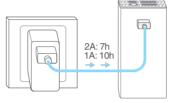
off

LED Display **Battery Capacity** 75%~100% **♦ ♦ ♦ ◊** 50%~75% 25%~50% \bullet \bullet \diamond \diamond 10%~25% \diamond \diamond \diamond 0%~10% $\bullet \diamond \diamond \diamond$ $\Diamond \Diamond \Diamond \Diamond$

How do I charge the TL-PB10400?

1 Via the Power Adapter

2 Via Computer USB Port





Note:

- 1.The TL-PB10400 is compatible with 5VDC adapters. For more efficiency, we suggest using a 5V/2A power adapter to charge the TL-PB10400.
- 2. The TL-PB10400 cannot charge other devices while it is charging.



- 1 lights on
- 1 light blinking
- off

LED Display Battery Capacity

•	0%~25%	
◆ ◆ ◇ ◇	25%~50%	
◆ ◆ ◆ ♦	50%~75%	
◆ ◆ ◆ ◆	75%~100%	
* * * *	100%	

Flashlight

Hold the power button for 3 seconds to turn on/off the flashlight.





Attention

- Keep this device away from water, fire, humidity or hot environments.
- . Do not heavily drop or impact this device.
- Do not attempt to extrude or pierce this device, which may cause it to short-circuit.
- Do not attempt to disassemble, modify or fix this device by
- Do not use a damaged power charger or USB cable to charge this device.
- If the product is found to have be bulging or shows other undesirable phenomena, stop using the product immediately and contact us or your dealer
- Please recycle this device at an appointed disposal location.
- This product is not suitable for those lacking relevant knowledge and experience, please use under the
- supervision and guidance of professionals. Please charge this device once every three months to avoid shortening its battery life.
- Please use the recommended power adapter to charge this device.
- Contact Us
- If you have any questions related to this product, please contact our technical support: http://www.tp-link.com/en/support/contact/
- For more information, please refer to: www.tp-link.com

7022502014 10142

