SAT2IDEADP

SATA to 3.5/2.5in IDE HDD Adapter for Hard Drive Docks

Installation Guide

Packaging Contents

- 1 x SATA to IDE adapter
- 1 x 40-pin IDE cable
- 1 x 40-pin to 44-pin IDE cable with power
- 1 x SP4 to LP4 Power cable
- 1 x Package of mounting screws
- 1 x Installation Guide


System Requirements

 2.5in 44-pin IDE hard drive or 3.5in 40-pin IDE hard drive

Installation

3.5in Hard Drive Setup


- 1.If connecting a 3.5in (40-pin) IDE hard drive, connect the 40-pin IDE ribbon cable to the 40-pin connector on the inside of the SAT2IDEADP.
- 2.Connect the large 4-pin LP4 power cable to the small 4-pin SP4 floppy power connector on the inside of the SAT2IDEADP.



3. Connect the ribbon cable and power cable to the connectors on the IDE hard drive.

StarTechsom


Hard-to-find made easy





*actual product may vary from photos

4.Place the IDE hard drive on the tray of the SAT2IDEADP and line up the mounting holes on the drive with the openings on the bottom of the tray.



Mounting Screws

5.Use the provided screws to fasten the drive to the tray.



Hard-to-find made easu

2.5in Hard Drive Setup

- 1.If connecting a 2.5in (44-pin) IDE hard drive, connect the 40-pin to 44-pin IDE ribbon cable to the 40-pin connector on the inside of the SAT2IDEADP.
- 2.Connect the small 4-pin SP4 floppy power cable from the ribbon cable into the SP4 connector on the inside of the SAT2IDEADP.



- 3.Connect the IDE hard drive to the 44-pin connector on the ribbon cable.
- 4.Place the IDE hard drive on the tray of the SAT2IDEADP and line up the mounting holes on the drive with the openings on the bottom of the tray.
- 5.Use the provided screws to fasten the drive to the tray.

Specifications

Host Interface	SATA revision 1.0
Connectors	1 x 40-pin IDE male
	1 x SP4 Power male
Compatible Hard Drives	2.5in and 3.5in PATA (IDE) 66/100/133 hard drive
LBA Support	48-bit
Enclosure Material	Metal
Operating Temperature	5°C ~ 80°C (41°F ~ 176°F)
Storage Temperature	-40°C ~ 70°C (-40°F ~ 158°F)
Humidity	8% ~ 90% RH
Dimensions (LxWxH)	101.0mm x 78.0mm x
	26.0mm
Weight	104g

FCC Compliance Statement

This equipment has been tested and found to comply with the limits for a Class B digital device, pursuant to part 15 of the FCC Rules. These limits are designed to provide reasonable protection against harmful interference in a residential installation. This equipment generates, uses and can radiate radio frequency energy and, if not installed and used in accordance with the instructions, may cause harmful interference to radio communications. However, there is no guarantee that interference will not occur in a particular installation. If this equipment does cause harmful interference to radio or television reception, which can be determined by turning the equipment off and on, the user is encouraged to try to correct the interference by one or more of the following measures:

- · Reorient or relocate the receiving antenna.
- Increase the separation between the equipment and receiver.
- Connect the equipment into an outlet on a circuit different from that to which the receiver is connected.
- Consult the dealer or an experienced radio/TV technician for help.

Use of Trademarks, Registered Trademarks, and other Protected Names and Symbols

This manual may make reference to trademarks, registered trademarks, and other protected names and/or symbols of third-party companies not related in any way to StarTech.com. Where they occur these references are for illustrative purposes only and do not represent an endorsement of a product or service by StarTech.com, or an endorsement of the product(s) to which this manual applies by the third-party company in question. Regardless of any direct acknowledgement elsewhere in the body of this document, StarTech.com hereby acknowledges that all trademarks, registered trademarks, service marks, and other protected names and/or symbols contained in this manual and related documents are the property of their respective holders.

Technical Support

StarTech.com's lifetime technical support is an integral part of our commitment to provide industry-leading solutions. If you ever need help with your product, visit www.startech.com/support and access our comprehensive selection of online tools, documentation, and downloads.

Warranty Information

This product is backed by a one year warranty.

In addition, StarTech.com warrants its products against defects in materials and workmanship for the periods noted, following the initial date of purchase. During this period, the products may be returned for repair, or replacement with equivalent products at our discretion. The warranty covers parts and labor costs only. StarTech.com does not warrant its products from defects or damages arising from misuse, abuse, alteration, or normal wear and tear.

Limitation of Liability

In no event shall the liability of StarTech.com Ltd. and StarTech.com USA LLP (or their officers, directors, employees or agents) for any damages (whether direct or indirect, special, punitive, incidental, consequential, or otherwise), loss of profits, loss of business, or any pecuniary loss, arising out of or related to the use of the product exceed the actual price paid for the product. Some states do not allow the exclusion or limitation of incidental or consequential damages. If such laws apply, the limitations or exclusions contained in this statement may not apply to you.